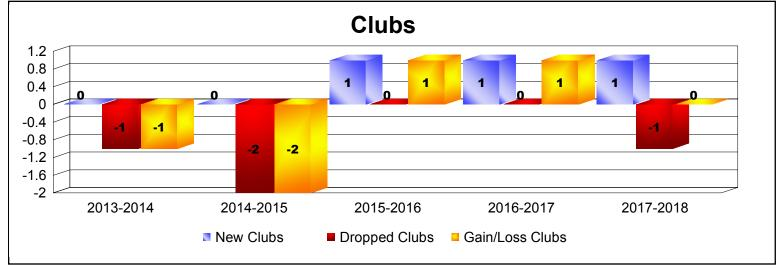
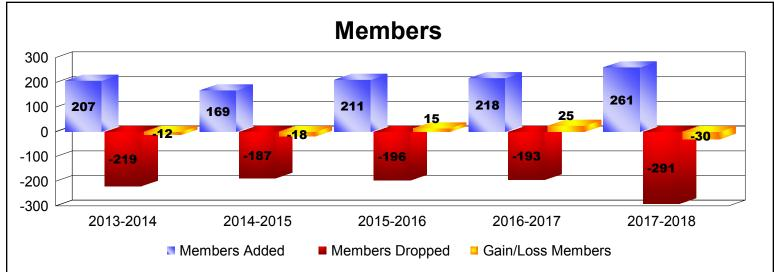
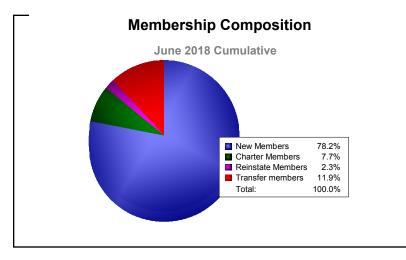
District 103 E

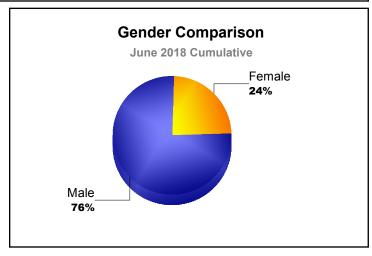
As of June 2018 Cumulative

Year	New Clubs	Dropped Clubs	Gain/ Loss Clubs	New Members	Charter Members	Reinstate Members	Transfer Members	Total Member Added	Total Members Dropped	Gain/ Loss Members
2013-2014	0	-1	-1	175	0	7	25	207	-219	-12
2014-2015	0	-2	-2	158	0	4	7	169	-187	-18
2015-2016	1	0	1	170	26	4	11	211	-196	15
2016-2017	1	0	1	169	26	9	14	218	-193	25
2017-2018	1	-1	0	204	20	6	31	261	-291	-30
Average	1	-1	0	175	14	6	18	213	-217	-4









MBR0065 Page 1 of 1 8/27/2018 9:22:07AM